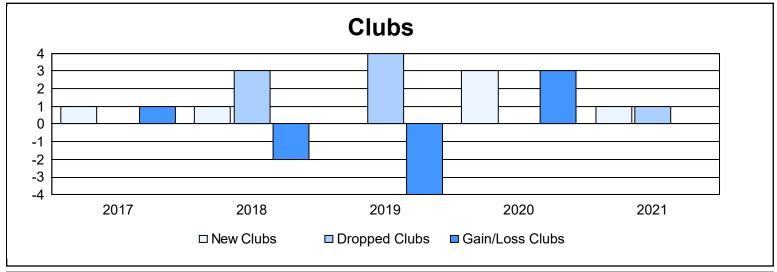
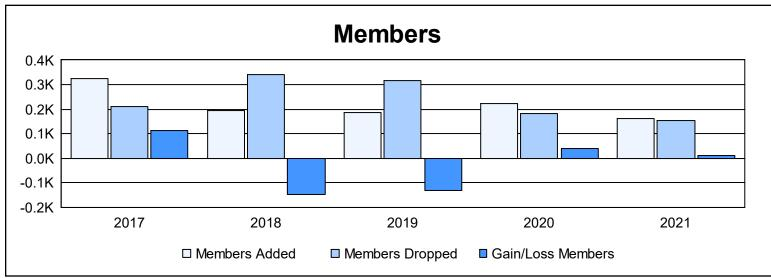
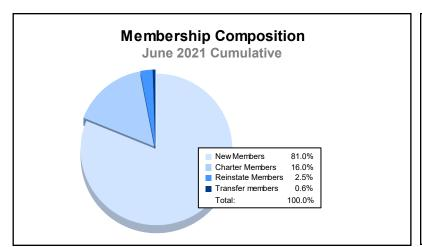
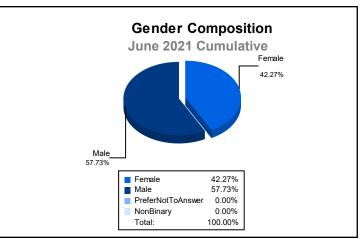
District LD 1 As of June 2021 Cumulative

Year	New Clubs	Dropped Clubs	Gain/ Loss Clubs	New Members	Charter Members	Reinstate Members	Transfer Members	Total Member Added	Total Members Dropped	Gain/ Loss Members
2016-2017	1	0	1	289	29	3	2	323	210	113
2017-2018	1	3	-2	123	36	32	4	195	342	-147
2018-2019	0	4	-4	159	5	17	4	185	316	-131
2019-2020	3	0	3	137	79	5	3	224	183	41
2020-2021	1	1	0	132	26	4	1	163	154	9
Average	1	2	0	168	35	12	3	218	241	-23









MBR0065 Page 2 of 2 11/15/2021 2:32:01AM